



SLC Series – Safety Light Curtains SLD Series – Safety Light Grids

# Safe through light



#### **Sensor** PRO



# A safety light curtain for every situation

## Easy, fast and reliable

SLC -

SLC series safety light curtains are ideally suited for implementing optoelectronic protective devices. The SLC series is thereby used to protect operators from dangerous areas or as an access control against unauthorized trespassing.

#### **Features**

- Safety light curtain BWS type 4 or type 2
- Beam resolution 14, 20, 30, 40 and 90 mm
- Protection field heights 150 1800 mm
- Extensive accessories

#### Higher equipment availability

- Easy adjustment and stable operation through slim and rigid housing
- Parameterization without PC or DIP switch through simple wiring in the control cabinet
- The integrated Double-Scan technology avoids unwanted shutdown even in harsh operating conditions
- Clear diagnostic and status messages in the 7-segment display ensure shorter downtimes
- Cable lengths up to 100 m with unshielded connection cables ensure greater operational flexibility and reduce costs even under difficult EMC conditions





Finger and hand protection on automated handling systems easily implemented with the intelligent safety relay SNO 4083KM

# 六

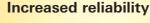
## SLD – the strong safety light grid Innovative and economical

The SLD series safety light grids are optoelectronic personal protective devices for access protection to hazardous areas on machinery and equipment.

#### **Features**

- Safety light grid BWS type 4
- 2-, 3- and 4-beam resolutions
- Also available as an universal system, i.e. transmitter/receiver in a single unit
- High ranges up to 70 m can be implemented
- Extensive accessories






- Robust aluminum housing in IP67
- Operating temperature range -30 °C to 55 °C permits implementation even in the harshest environments
- Multi-beam scanning avoids unwanted shutdown
- Mutual interference is avoided through the adjustable range reduction when implementing multiple systems
- Parameterization without PC or DIP switch through simple wiring in the control cabinet

#### Faster during commissioning, operation and service

- The integrated laser alignment aid (optional) permits precise mounting and reduces the startup times of the SLD system
- Robust device columns with spring-loaded base mounting and integrated alignment aid are available for the free-standing implementation
- Muting applications can be easily implemented with samos or samos PRO



Sensor PRO



Safely implement simple access protection on equipment with safety relays from the *safe* RELAY series




### **SLD** series

#### device overview | order numbers

		Туре					Part no.							
SLD -	4	US	3 -	0 -	00	Example	R1.	. 6	4	4.	3	0	00	.0
						Product group								
SLD						SLC = R1.6	R1.	6						.0
						Туре								.0
	0					No specification (only MIR)			0					.0
	4					Type 4			4					.0
						Design type								
		TR				Transmitter				1				.0
		ST				Receiver Standard				2				.0
		SL				Receiver Select				3				.0
		US				Universal Standard				4				.0
		UL				Universal Select				5				.0
		MIR				Universal mirror				6				.0
						Number of beams								
			2			2 beams					2			.0
			3			3 beams					3			.0
			4			4 beams					4			.0
						Option								
				0		None						0		.0
				1		Laser alignment aid or reflective element <sup>1)</sup>						1		.0
						-								
					00	Range No specification (only US + UL)							00	.0
					00	0.5 - 6  m (only MIR)							00	.0
					08	0.5 – 8 m (only MIR)							08	.0
					50	0.5 - 50 m (only ST + SL)							50	.0
					70	20 – 70 m (only ST + SL)							70	.0
1) oply TE	- <b>• •</b>													

<sup>1)</sup> only TR, ST + SL

You can find accessories and additional information in our eShop under **https://eshop.wieland-electric.com** We will gladly help you during the selection and commissioning process. You can reach our Technical Support desk at **+49 951 9324-999** 

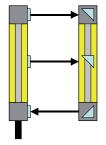


You can will find additional information on the safety controller *samos* PRO in our brochure "Safely integrated"

Order.No. 0880.1



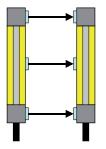
#### **SLD** series



#### SLD Universal – Less cabling expenditure

The safety light grids consist of an integrated SLD universal transmitter/receiver unit and a passive reflector unit without electrical connection.

- 2- and 3-beam systems
- Range 0.5 to 8 m



#### **SLD Standard / SLD Select**

The safety light grid and SLD Standard and SLD Select each consist of a transmitter and a receiver unit and are thus suitable for highest ranges.

- 2-, 3- and 4-beam systems
- Ranges 0.5 50 m and 20 70 m

	SLD Standard	SLD Select	SLD Universal
LED display	$\checkmark$	$\checkmark$	$\checkmark$
Multi-scan technology	$\checkmark$	$\checkmark$	$\checkmark$
Range reduction	$\checkmark$	$\checkmark$	
Laser alignment aid (optional)	$\checkmark$	$\checkmark$	
Automatic start	$\checkmark$	$\checkmark$	$\checkmark$
Manual start / restart interlock		$\checkmark$	$\checkmark$
External device monitoring (EDM)		$\checkmark$	$\checkmark$
Transceiver system			$\checkmark$

**Sensor** PRO





#### SLD - Muting functions with samospro

SLD safety light curtains are ideally suited for monitoring material locks, such as in the packaging industry, in combination with the freely configurable muting function blocks of *samos*PRO, for example in the packaging industry



#### **SLC** series



#### Faster during commissioning, operation and service

- The wide range of SLC products permits optimal and cost-effective design of protective devices
- Easy to connect via standard M12 connection technology
- Fast installation and removal on the machine through a system configuration in the control cabinet
- Selectable transmission channels and range reduction prevent mutual interference
- Simplified planning of safeguards and less type diversity because every SLC safety light curtain from 0 m to the maximum range can be implemented
- The 3-zone alignment indicator reduces assembly time and simplifies adjustment

#### Matching functions for every protection task

All important, non-contact safety functions on machines and equipment can be implemented using both designs Standard and Select of the SLC series.

	SLC Standard	SLC Select
LED display	$\checkmark$	$\checkmark$
Double-scan technology	$\checkmark$	$\checkmark$
Range reduction	$\checkmark$	$\checkmark$
Selectable transmission channels	$\checkmark$	$\checkmark$
7-segment display		$\checkmark$
Automatic start		$\checkmark$
Manual start / restart interlock		$\checkmark$
External device monitoring (EDM)		$\checkmark$

◄ With 3-Zone alignment indication

Safe switching on presses with the configurable safety modules samos the wear-free long-life outputs

#### Wieland software tools





#### **SLC** series

#### device overview | order numbers

	Туре						Pa			
SLC -	4TR	1 -	0600	Example	R1	. 5	4	1.	0600	.0
				Product group						
SLC				SLC = R1.5	R1.	5				
				Design type						
	2TR			Type 2, transmitter			1			.0
	2ST			Type 2, receiver Standard			2			.0
	2SL			Type 2, receiver Select			3			.0
	4TR			Type 4, transmitter			4			.0
	4ST			Type 4, receiver Standard			5			.0
	4SL			Type 4, receiver Select			6			.0
				Resolution						
		1		14 mm <sup>1)</sup>				1		.0
		2		20 mm				2		.0
		3		30 mm				3		.0
		4		40 mm				4		.0
		5		90 mm <sup>2)</sup>				5		.0
				Protective field height						
			0150	150 mm					0150	.0
			0225	225 mm					0225	.0
			0300	300 mm					0300	.0
			0450	450 mm					0450	.0
			0600	600 mm					0600	.0
			0750	750 mm					0750	.0
			0900	900 mm					0900	.0
			1050	1050 mm					1050	.0
			1200	1200 mm					1200	.0
			1350	1350 mm					1350	.0
			1500	1500 mm					1500	.0
			1650	1650 mm					1650	.0
			1800	1800 mm					1800	.0

<sup>1)</sup> not for SLC-2 types

<sup>2)</sup> available from protection field height 600 mm

You can find accessories and additional information in our eShop under **https://eshop.wieland-electric.com** We will gladly help you during the selection and commissioning process. You can reach our Technical Support desk at **+49 951 9324-999** 



EPLAN – Support during projection

EPLAN data and macros, which are an integral component to support automation projects, can be easily downloaded from the Wieland homepage www.wieland-electric.com



You can receive more information on all our products in the field of safety technology of machines in our "Safety first" catalog

Order No. 0860.1

## 🐼 wieland

Company Headquarters: Wieland Electric GmbH Brennerstraße 10 – 14 96052 Bamberg, Germany

Sales and Marketing Center: Wieland Electric GmbH Benzstraße 9 96052 Bamberg, Germany

Phone +49 951 9324-0 Fax +49 951 9324-198 www.wieland-electric.com info@wieland-electric.com

Technical support: Phone +49 951 9324-999 Fax +49 951 9326-991 safety@wieland-electric.com

contacts

een.

#### **Our subsidiaries**



Wieland Electric Inc. North American Headquarters 2889 Brighton Road Oakville, Ontario L6H 6C9 Phone +1 905 8298414 Fax +1 905 829 413 www.wielandinc.com



Wieland Electric SARL. Le Céramê Hall 6 47, avenue des Genottes CS 48313, 95803 Cergy-Pontoise Cedex Phone +33 1 30320707 Fax +33 1 30320717 infos@wieland-electric.fr



 POLAND

 Wieland Electric Sp. Zo.o.

 Św. Antoniego 8

 62-080 Swadzim

 Phone +48 61 2225400

 Fax +48 61 8407166

 office@wieland-electric.pl



BELGIUM ATEM - Wieland Electric NV Bedrijvenpark De Veert 4 B-2830 Willebroek Phone +32 3 8661800 Fax +32 3 8661828 info.belgium@wieland-electric.com



Wieland Electric Inc. North American Headquarters 2889 Brighton Road Oakville, Ontario L6H 6C9 Phone +1 905 8298414 Fax +1 905 829 413 www.wieland-electric.ca GREAT BRITAIN

Wieland Electric Ltd.

Walnut Tree Close

sales@wieland.co.uk

ITALY Wieland Electric S.r.I.

Via Edison, 209 I-20019 Settimo Milanese

Phone +39 02 48 916357

info@wieland-electric.it

Wieland Electric A/S

sales@wieland-electric.dk

Fax

DENMARK

Vallørækken 26 DK-4600 Køge Phone +45 70 266635 Fax +45 70 266637

+39 02 48 920685

Riverside Business Centre,

GB Guildford/Surrey GU1 4UG Phone +44 1483 531213 Fax +44 1483 505029



Wieland Electric S.L. C/ Maria Auxiliadora 2 bajos E-08017 Barcelona Phone +34 93 2523820 Fax +34 93 2523825 ventas@wieland-electric.com



CHINA Wieland Electric Trading Unit 2703 International Soho City 889 Renmin Road Huang Pu District PRC-Shanghai 200010 Phone +86 21 63555833 Fax +86 21 63550090 info-shanghai@wielandelectric.cn

> Agencies: You can reach us worldwide in more than 40 countries. Find the contact adress at:

www.wieland-electric.com



Informational brochures for ordering and downloading from our websites

For technical details use our eCatalog on our website at https://eshop.wieland-electric.com

Subject to technical modifications! gesis<sup>®</sup>, podis<sup>®</sup>, samos<sup>®</sup> are registered trademarks of Wieland Electric GmbH

0890.1 S 03/13

### Wieland worldwide