









Model Number

RL61-55-Z/92/136

Retroreflective sensor with 4-pin, M12 x 1 connector

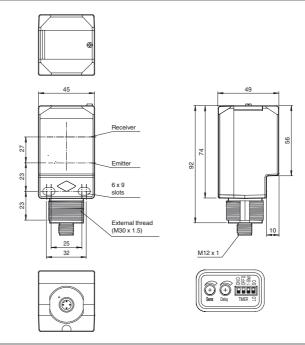
Features

- Cost-optimized series for standard tasks in a special design
- · Compact design
- Wide range of mounting options thanks to cubic housing design with M30 thread
- 360° high visibility LEDs
- Programmable ON-delay, OFF-delay, and One-shot timers
- 4-in-1 output (push-pull)

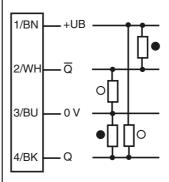
Product information

The Series 61 sensor family is a comprehensive product line, offering five sensing modes. Each sensor is equipped with four LEDs that are highly visible from all directions, indicating Power-On, target presence and marginal excess gain. The widely recognized, polycarbonate housing provides a IP67 protection degree rating. Color-coded labels are clearly printed on the housing to easily identify the sensing mode. DC models offer a 4-in-1 output while AC/DC models have a SPDT relay output rated to 3 A. All versions come standard with an integral multifunction timer, sensitivity adjustment and Light-ON/Dark-ON switch. Series 61 sensors are cross-talk protected and have a high degree of resistance to ambient lighting. Each sensor can be mounted via front and rear slots, rear dovetail guide or M30 x 1.5 mounting base. Additionally, cabled sensor models provide 1/2" - 14 NPT internal threads for use with flexible conduit.

Dimensions



Electrical connection

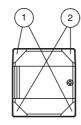


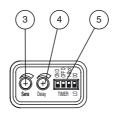
- O = Light on
- = Dark on

Pinout



Indicators/operating means





1	Operating display green		
2	Signal display yellow		
3	Sensing range adjuster		
4	Time adjuster		
5	DIP-switches		

Technical data				
General specifications				
Effective detection range		0 18 m		
Reflector distance		0.3 18 m		
Threshold detection range		25 m		
Reference target		FE-RR1 reflector		
Light source		LED		
Light type		modulated visible red light, 630 nm		
Polarization filter		yes		
Diameter of the light spot		approx. 350 mm at a distance of 18 m		
Angle of divergence		1.1 °		
Ambient light limit		5000 Lux ; according EN 60947-5-2		
Indicators/operating means				
Operation indicator		2 LEDs green		
Function indicator		2 LEDs yellow on: reflector inside the sensing range off: reflector outside the sensing range		
Control elements		Light/Dark switch		
Control elements		Detection range adjuster		
Control elements		Time adjuster (0 50 ms)		
Electrical specifications				
Operating voltage	U_B	10 30 V DC		
Ripple		10 %		
No-load supply current	I _O	≤ 35 mA		
Protection class		II , rated voltage \leq 250 V AC with pollution degree 1-2 according to IEC 60664-1 Output circuit basis insulation of input circuit according to EN 50178, rated insulation voltage 240 V AC		
Output				
Switching type		light/dark on, switchable		
Signal output		$2\ \text{push-pull}\ (4\ \text{in}\ 1)$ outputs, short-circuit protected, reverse polarity protected		
Switching voltage		max. 30 V DC		
Switching current		max. 100 mA		
Voltage drop	U_d	≤ 2.5 V		
Switching frequency	f	500 Hz		
Response time		≤1 ms		
Timer function		DIP-switch for selection of operating modes		
Ambient conditions				
Ambient temperature		-40 55 °C (-40 131 °F)		
Storage temperature		-40 70 °C (-40 158 °F)		
Mechanical specifications				
Degree of protection		IP67		
Connection		4-pin, M12 x 1 connector		
Material				
Housing		PC (Polycarbonate)		
Optical face		PMMA		
Mass		120 g		
Tightening torque, fastening screv	vs	≤ 2 Nm		
Compliance with standards and ves	directi-			
Standard conformity EN 00047 F 0,0007				
Product standard		EN 60947-5-2:2007 IEC 60947-5-2:2007		
Approvals and certificates				
UL approval		cULus		
adulta in inc				

Accessories

MPZB01

Mounting bracket with vertical slots

MPZB02

Mounting bracket with circular slots

MPZB06

Ball and Swivel Mounting Bracket

MPZB07

Ball and Swivel Vertical Mounting Plate

V1-G-2M-PUR

Female cordset, M12, 4-pin, PUR cable

V1-W-2M-PUR

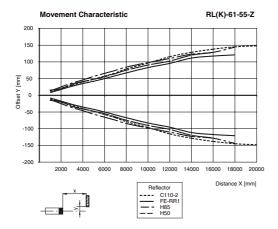
Female cordset, M12, 4-pin, PUR cable

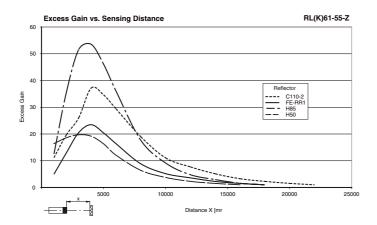
Other suitable accessories can be found at www.pepperl-fuchs.com

CCC approval

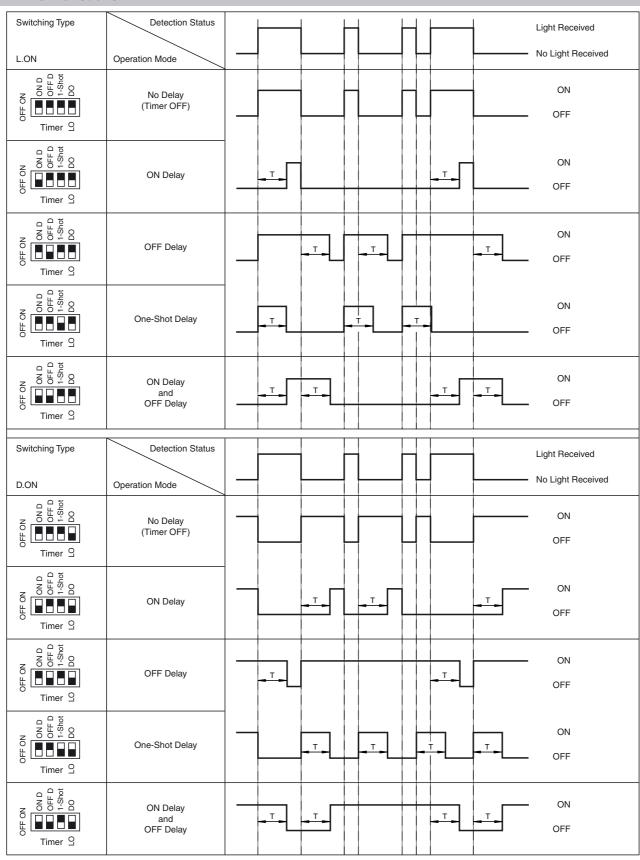
CCC approval / marking not required for products rated ≤36 V

Curves/Diagrams





Timer Functions



DIP-Switch position —

Time (T) is adjustable from 0 to 50 ms

Adjustment Instructions

Intended use:

The retroreflective sensor contains the emitter and receiver in a single housing. The light from transmitter is reflected back from a reflector to the receiver. If an object interrupts the light beam, the switching function is initiated.

Mounting instructions:

The sensor can be mounted using the through-holes or with a mounting bracket (not included with delivery).

The base surface must be flat to avoid distorting the sensor housing during mounting. It is advisable to secure the bolts and screws with washers so that the sensor does not become misaligned.

Adjustment Instructions:

Connect the sensor to operating voltage and the green LED lights up solid.

Mount a suitable reflector opposite the sensor and make a rough adjustment.

The precise adjustment is done by swiveling the sensor horizontally and vertically. With optimum light reception, the yellow LED lights up solid. It will blink if the sensor requires fine adjustment.

Object detection:

Move an object into the light beam. If the object is detected, the yellow LED switches off. If it does not switch off, reduce the sensitivity with the potentiometer until it does. It should light up solid when the object is removed.

Cleaning:

The yellow LED flashes if the light received decreases (e.g. dirty lenses).

We recommend that you clean the optical interfaces and check all connections at regular intervals.