
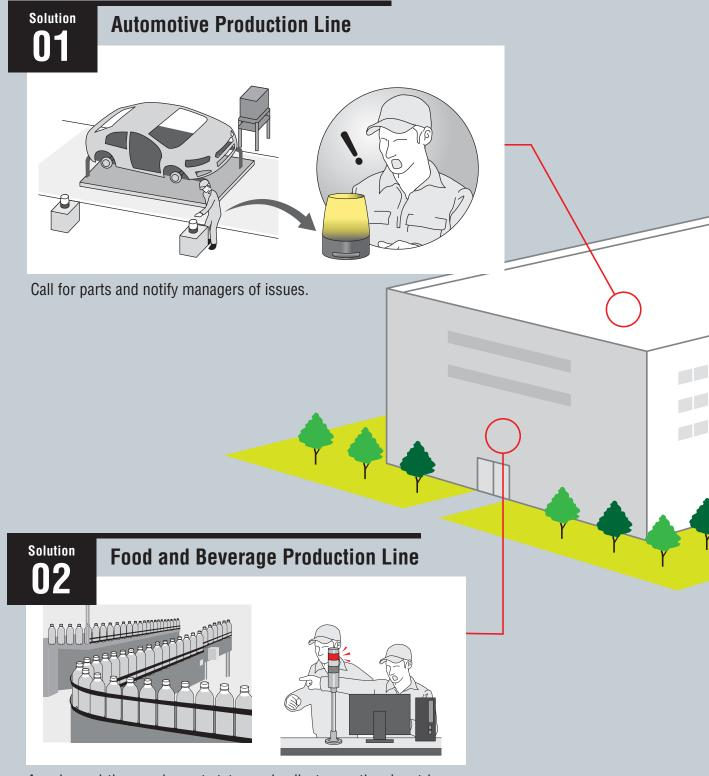
PATLITE®

10-Link Product Catalog

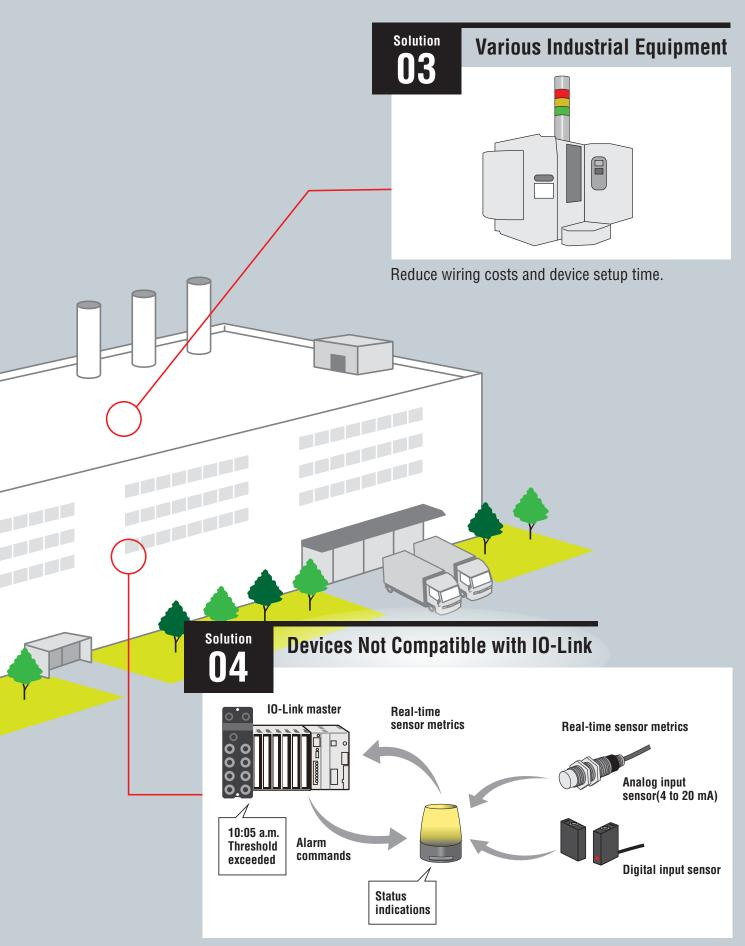


IO-Link × **PATLITE**_®

IO-Link is an open-standard protocol that enables bi-directional data communication between devices and the master. Incorporate PATLITE signal devices into IO-Link to facilitate and enhance manufacturing processes.



Acquire real-time equipment status and collect operational metrics.



Enables integration of non-compatible devices into IO-Link.

Automotive Production Line

When an issue arises, the personnel at the production site touches the NE-IL to activate the visual and audible alarms of the NE-IL at the

is on the way.

Solution **12**

manager's site.

Food and Beverage Production Line

Anticipate issues and enhance predictive maintenance



The IO-Link master acquires real-time operational data of the sensors and other devices that are connected. This data can be monitored remotely, and collected for further analysis.

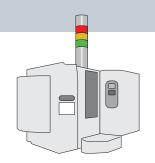


When device abnormalities such as water or dust obstruction is detected, the IO-Link master sends commands to the LR6-IL Signal Tower to activate its visual and audible alarms to indicate the specific problem. Identify device issues before it happens to avoid equipment malfunctions and halts in production.

Various Industrial Equipment

Standardizing with IO-Link reduces overall costs

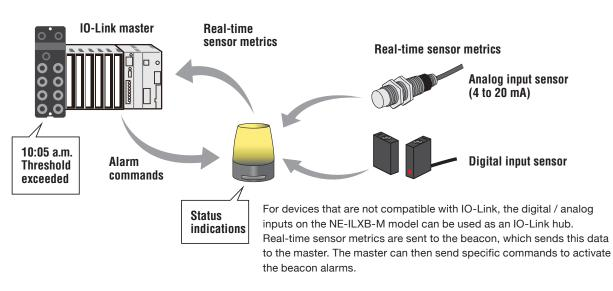
The NE-IL Signal Beacons and LR6-IL Signal Towers can be connected to IO-Link with a single M12 cable. This minimizes wiring requirements, which reduces labor and costs. In addition, IO-Link allows for easy replacement of old or damaged devices, as it automatically imports previous settings to the new device.



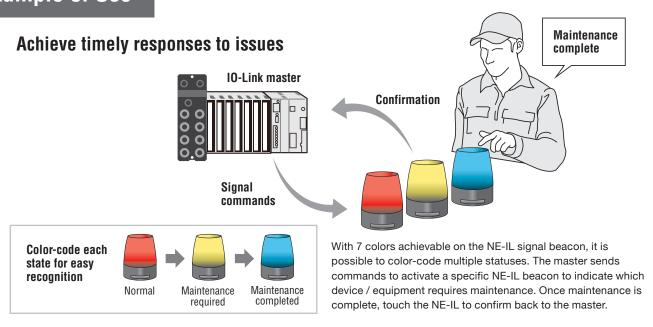
Solution **14**

Devices Not Compatible with IO-Link

Devices Not Compatible with IO-Link



Example of Use



♦ IO-Link Signal Beacons NE-IL



2-way communication (commands from the master and indications via touch sensor)

Buzzer can be sounded in combination with continuous/flashing light and touch sensor



Digital/analog input to connect devices that are not compatible with IO-Link (XB model only)

Durable and Versatile



Touch sensor is able to detect bare or gloved hands - even when wet



High protection rating for operation in harsh environments (IP65)



Compatible with M12 connector for easy connection


Other Application Examples



Pick-to-light



Status indications at production cells



Real-time equipment status monitoring

Options







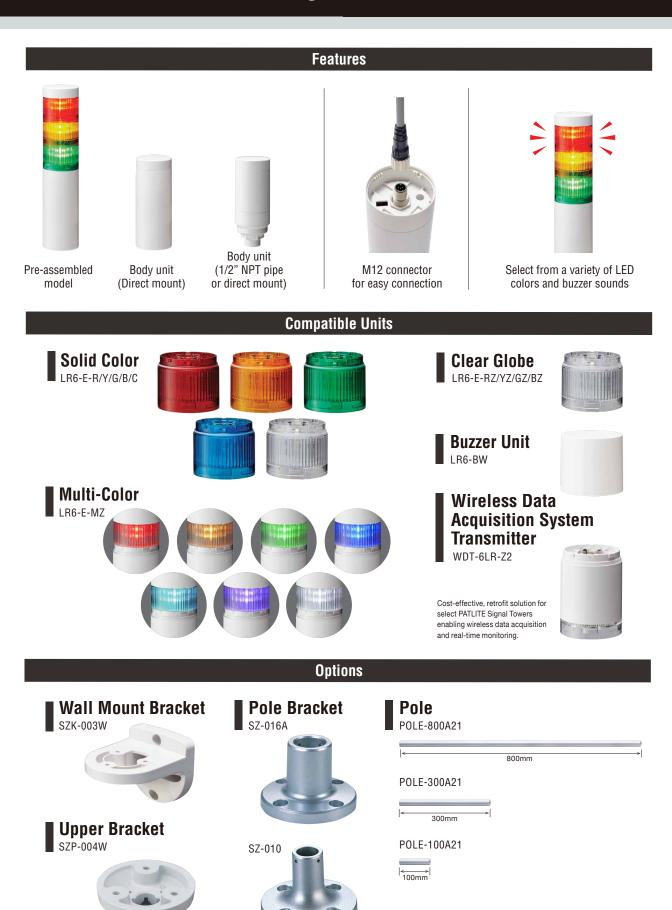
Wall Mount Bracket



1/2" NPT Bracket



♦ IO-Link Signal Tower LR6-IL

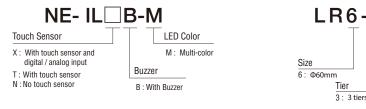


Specifications

IO-Link Signal Beacons NE-IL					
Model	With buzzer	NE-ILTB-M With buzzer and touch sensor		NE-ILXB-M With buzzer, touch sensor, and digital / analog input	
Size	φ56mm				
Rated Voltage	24V DC				
Mounting Location / Mounting Direction	Indoors, Upright				
Protection Rating	IP65 NEMA TYPE 4X, 13				
LED Color	Multi-color (Red, Amber, Green, Blue, White, Purple, Cyan)				
LED Unit Modes	Continuous / Flashing				
Sound Pressure	Typ. 88 dB [8 sound types (Selectable)]				
Conformity Standards	●EMC Directive (EN 61000-6-4, EN 61000-6-2) ●RoHS Directive (EN 50581) ●UL 508, CSA-C22.2 No. 14 ● FCC Part 15 Subpart B Class A ● KC (KN 61000-6-4, KN 61000-6-2)				
Connection	M12 connector 5 pins A code M12 connector 8 pins A code				

IO-Link Signal Tower LR6-IL						
Model	Pre-assembled Model (Direct mount)	Body Unit (Direct mount)	Body Unit (1/2" NPT pipe or direct mount)			
Size	φ60mm					
Rated Voltage	24V DC					
Mounting Location / Mounting Direction	Indoors, Upright					
Tier	LED Unit: Max. 5 tiers and one buzzer unit					
LED Color	Red / Amber / Green (Blue and White LED units also available)	N/A - LED units are sold separately				
LED Unit Modes	Continuous / Flashing					
Buzzer Sound Pressure	Typ. 84 dB (Use LR6-BW)					
Buzzer Sound Selection	4 sound types (Selectable) (Use LR6-BW)					
Protection Rating	IP65 NEMA TYPE 4X, 13					
Conformity Standards	●EMC Directive (EN 61000-6-4, EN 61000-6-2) ●RoHS Directive (EN 50581) ●UL 508, CSA-C22.2 No. 14 ● FCC Part 15 Subpart B Class A ● KC (KN 61000-6-4, KN 61000-6-2)					
Connection	M12 connector 5 pins A code					

How to Order



LR6-3IL NW-RYG **LED Unit Color** RYG: Red, Amber, Green **Body Color** W: Off-White Buzzer 3: 3 tiers B: With Buzzer N : No Buzzer Extended Function Mounting and Wiring IL: IO-Link

WM : Direct mounting / M12 connector (3-point mounting)

WC: Direct mounting / M12 connector (M30 nut attached)

PATLITE Corporation 4-1-3, Kyutaromachi, Chuo-ku, Osaka 541-0056 Japan International Sales Division TEL+81-6-7711-8953 FAX.+81-6-7711-8961 E-mail: overseas@patlite.co.jp

PATLITE (U.S.A.) Corporation

20130 S. Western Ave. Torrance, CA 90501, U.S.A. TEL.+1-310-328-3222 FAX.+1-310-328-2676 E-mail: sales@patlite.com

PATLITE (SINGAPORE) PTE LTD

No.2 Leng Kee Road, #05-01 Thye Hong Centre, Singapore 159086 TEL.+65-6226-1111 FAX.+65-6324-1411 E-mail: sales@patlite.com.sg

PATLITE (CHINA) Corporation

Room 1102-1103, No.55, Lane 777, Guangzhong Road (West), Jing an District, Shanghai, China 200072 TEL.+86-21-6630-8969 FAX.+86-21-6630-8938 E-mail: sales@patlite.cn

PATLITE Europe GmbH

Am Soeldnermoos 8, D-85399 Hallbergmoos, Germany TEL.+49 -811-9981-9770-0 FAX.+49-811-9981-9770-90 E-mail: info@patlite.eu

PATLITE KOREA CO., LTD.

A-2603, Daesung D-POLIS, 606, Seobusaet-gil, Geumcheon-gu, Seoul, 08504, Korea TEL.+82-2-523-6636 FAX.+82-2-861-9919 E-mail: sales@patlite.co.kr

PATLITE TAIWAN CO., LTD.

2F-1, No.215, Sec. 2, Chengde Rd., Datong Dist., Taipei City 10364, Taiwan (R.O.C.) TEL.+886-2-2555-1611 FAX.+886-2-2555-1621 E-mail: info@patlite.tw

PATLITE (THAILAND) CO., LTD.

Olympia Thai Tower, 15th Floor 444 Ratchadapisek Road Samsennok, Huay Kwang Bangkok 10310, Thailand TEL.+66-2-541-5431 FAX.+66-2-541-5429 E-mail: sales_150716@patlite.co.th

PATLITE MEXICO S.A. de C.V.

Plaza de La Paz No. 102, int. 712 Guanajuato Puerto Interior, Silao, Gto, C.P.36275, Mexico TEL.+52-472-748-9124 E-mail: ventas@patlite.com.mx

To ensure correct use of these products, read the "Instruction Manual" prior to use. Failure to follow all safeguards can result in fire, electric shock, or other accidents. Specifications are subject to change without notice.

A CAUTION

PATLITE, the PATLITE logo are either registered trademarks or trademarks of PATLITE Corporation in JAPAN and/or other countries.

• The names of other companies and products are trademarks or registered trademarks of their respective companies.

0-Al06 EN 1906 A