SMART SENSOR BUSINESS

Leuze electronic

the sensor people



Part no.: 68000322 MLC500T30-2250 Safety light curtain transmitter



Figure can vary

Contents

- Technical data
- · Dimensioned drawings
- · Electrical connection
- Circuit diagrams
- · Operation and display
- Suitable receivers
- · Part number code
- Notes
- Accessories

Part no.: 68000322 – MLC500T30-2250 – Safety light curtain transmitter

Technical data

Pagia data			
Basic data	MLC 500		
Series	Transmitter		
Device type Contains	2x BT-NC sliding block		
Application	Hand protection		
Functions			
Functions	Range reduction		
	Transmission channel changeover		
Characteristic perspectars			
Characteristic parameters	4, IEC/EN 61496		
Type SIL	3, IEC 61508		
SILCL	3 , IEC/EN 62061		
Mission time T _M	20 years , EN ISO 13849-1		
	20 years , EN 130 13649-1		
Protective field data			
Resolution	30 mm		
Protective field height	2,250 mm		
Operating range	0 10 m		
Optical data			
Synchronization	Optical between transmitter and receiver		
Light source	LED, Infrared		
LED light wavelength	940 nm		
Transmitted-signal shape	Pulsed		
LED group	Exempt group in acc. with EN 62471:2008		
Electrical data			
Protective circuit	Overvoltage protection Short circuit protected		
Performance data			
Supply voltage UB	24 V , DC , -20 20 %		
Current consumption, max.	50 mA		
Fuse	2 A semi time-lag		
Inputs			
Number of digital switching inputs	1 Piece(s)		
Switching inputs			
Туре	Digital switching input		
Switching voltage high, min.	18 V		
Switching voltage low, max.	2.5 V		
Switching voltage, typ.	22.5 V		
Voltage type	DC		
Connection			
Number of connections	1 Piece(s)		

Part no.: 68000322 – MLC500T30-2250 – Safety light curtain transmitter

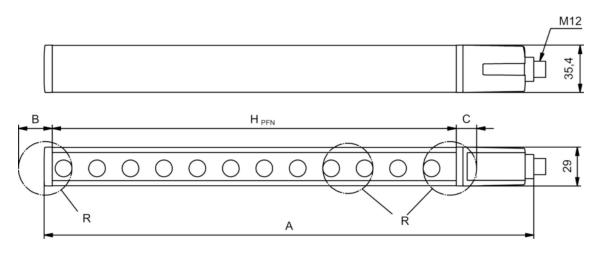
Connection 1	
Type of connection	Connector
Function	Machine interface
Thread size	Machine Interface
Material	Metal
No. of pins	5 -pin
Cable properties	v -µii
Permissible conductor cross section, typ.	0.25 mm ²
Length of connection cable, max.	100 m
Permissible cable resistance to load, max.	200 Ω
·	
lechanical data	
Dimension (W x H x L)	29 mm x 2,316 mm x 35.4 mm
lousing material	Metal , Aluminum
ens cover material	Plastic / PMMA
laterial of end caps	Diecast zinc
let weight	2,400 g
lousing color	Yellow, RAL 1021
ype of fastening	Groove mounting Mounting bracket Mounting on Device Column Swivel mount
Develop and display	
Operation and display ype of display	LED
lumber of LEDs	2 Piece(s)
	211606(3)
Environmental data	
mbient temperature, operation	-30 55 °C
mbient temperature, storage	-30 70 °C
elative humidity (non-condensing)	0 95 %
Certifications	
Degree of protection	IP 65
Protection class	III
Certifications	c CSA US c TÜV NRTL US S Mark TÜV Süd
ibration resistance	50 m/s²
hock resistance	100 m/s²
IS patents	US 6,418,546 B
Classification	
customs tariff number	85365019
Cl@ss 8.0	27272704
Cl@ss 9.0	27272704
TIM 5.0	EC002549
TIM 6.0	EC002549

Part no.: 68000322 – MLC500T30-2250 – Safety light curtain transmitter

Dimensioned drawings

All dimensions in millimeters

Calculation of the effective protective field height HPFE = HPFN + B + C



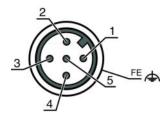
 H_PFE Effective protective field height = 2278 mm

- HPFN Nominal protective field height = 2250 mm
- A Total height = 2316 mm
- B 19 mm
- C 9 mm
- R Effective protective field height HPFE goes beyond the dimensions of the optics area to the outer borders of the circles labeled with R.

Electrical connection

Connection 1	
Type of connection	Connector
Function	Machine interface
Thread size	M12
Туре	Male
Material	Metal
No. of pins	5 -pin
Encoding	A-coded
Connector housing	FE/SHIELD

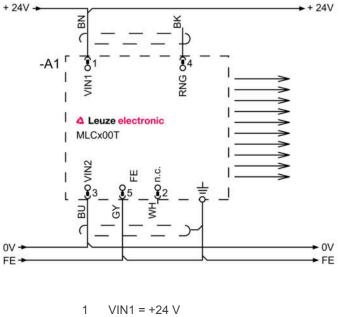
Pin	Pin assignment	Conductor color
1	VIN1	Brown
2	n.c.	White
3	VIN2	Blue
4	RNG	Black
5	FE/SHIELD	Gray



Part no.: 68000322 – MLC500T30-2250 – Safety light curtain transmitter

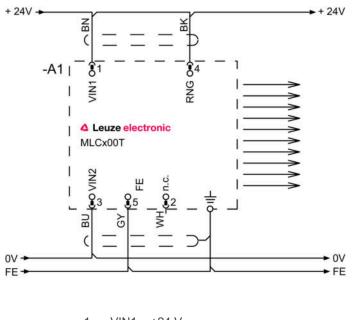
Circuit diagrams

Transmission channel C1, reduced range



3 VIN2 = 0 V 4 RNG = 0 V or open

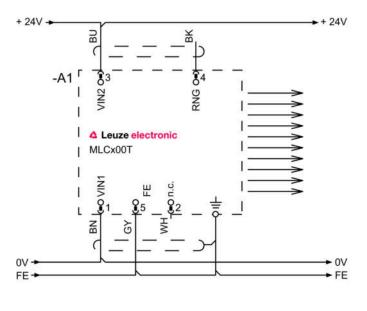
Transmission channel C1, standard range



1	VIN1 = +24 \	V
3	VIN2 = 0 V	
Λ	$DNC = \pm 24$	1

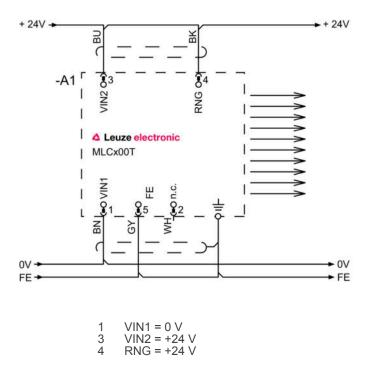
Part no.: 68000322 – MLC500T30-2250 – Safety light curtain transmitter

Transmission channel C2, reduced range



1 VIN1 = 0 V 3 VIN2 = +24 V 4 RNG = 0 V or open

Transmission channel C2, standard range



Operation and display

LEDs

	LED	Display	Meaning
1		Off	Device switched off

Part no.: 68000322 – MLC500T30-2250 – Safety light curtain transmitter

LED	Display	Meaning
	Red, continuous light	Device error
	Green, continuous light	Normal operation
2	Green, flashing, 10 s long after switching on	Reduced range selected by the wiring of pin 4
	Off	Transmission channel C1
	Green, continuous light	Transmission channel C2

Suitable receivers

Part no.	Designation	Article	Description
68001322	MLC510R30-2250	Safety light curtain receiver	Resolution: 30 mm Protective field height: 2,250 mm Response time: 20 ms Connection: Connector, M12, Metal, 5 -pin Function package: Basic
68002322	MLC520R30-2250	Safety light curtain receiver	Resolution: 30 mm Protective field height: 2,250 mm Response time: 20 ms Connection: Connector, M12, Metal, 8 -pin Function package: Standard
68003322	MLC530R30-2250	Safety light curtain receiver	Resolution: 30 mm Protective field height: 2,250 mm Response time: 20 ms Connection: Connector, M12, Metal, 8 -pin Function package: Extended
68009322	MLC530R30-2250-SPG	Safety light curtain receiver	Resolution: 30 mm Protective field height: 2,250 mm Response time: 100 ms Connection: Connector, M12, Metal, 8 -pin Function package: Smart Process Gating

Part number code

Part designation: MLCxyy-za-hhhhei-ooo

MLC	Safety light curtain	
x	Series: 3: MLC 300 5: MLC 500	
уу	Function classes: 00: transmitter 01: transmitter (AIDA) 02: transmitter with test input 10: basic receiver - automatic restart 11: basic receiver - automatic restart (AIDA) 20: standard receiver - EDM/RES selectable 30: extended receiver - blanking/muting	
Z	Device type: T: transmitter R: receiver	

Part no.: 68000322 – MLC500T30-2250 – Safety light curtain transmitter

MLC	Safety light curtain	
а	Resolution: 14: 14 mm 20: 20 mm 30: 30 mm 40: 40 mm 90: 90 mm	
hhhh	Protective field height: 150 3000: from 150 mm to 3000 mm	
е	Host/Guest (optional): H: Host MG: Middle Guest G: Guest	
i	Interface (optional): /A: AS-i	
000	Option: /V: high Vibration-proof EX2: explosion protection (zones 2 + 22) SPG: Smart Process Gating	

Note
A list with all available device types can be found on the Leuze electronic website at www.leuze.com.

Notes

Observe intended use!

- The product may only be put into operation by competent persons.
- Only use the product in accordance with its intended use.

Accessories

Connection technology - Connection cables

Part no.	Designation	Article	Description
50133860	KD S-M12-5A- P1-050	Connection cable	Connection 1: Connector, M12, Axial, Female, A-coded, 5 -pin Connection 2: Open end Shielded: Yes Cable length: 5,000 mm Sheathing material: PUR

Mounting technology - Swivel mounts

	Part no.	Designation	Article	Description
R. C.	429393	BT-2HF	set	Contains: 2x BT-HF swivel mount, 1 cylinder for mounting on the light curtain Fastening, at system: Through-hole mounting Mounting bracket, at device: Clampable Type of mounting device: Turning, 360° Material: Metal, Plastic

Part no.: 68000322 – MLC500T30-2250 – Safety light curtain transmitter

Alignment aids

Part no.	Designation	Article	Description
520101	AC-ALM-M	Alignment aid	Housing material: Plastic

Services

	Part no.	Designation	Article	Description
()	S981050	CS40-I-140	Safety inspection "Safety light barriers"	Details: Checking of a safety light barrier application in accordance with current standards and guidelines. Inclusion of the device and machine data in a database, production of a test log per application. Conditions: It must be possible to stop the machine, support provided by customer's employees and access to the machine for Leuze employees must be ensured. Restrictions: Travel costs and accommodation expenses charged separately and according to expenditure.
	S981046	CS40-S-140	Start-up support	Details: For safety devices including stopping time measurement and initial inspection. Conditions: Devices and connection cables are already mounted, price not including travel costs and, if applicable, accommodation expenses. Restrictions: Max. 2 h., no mechanical (mounting) and electrical (wiring) work performed, no changes (attachments, wiring, programming) to third-party components in the nearby environment.

Note

A list with all available accessories can be found on the Leuze electronic website in the Download tab of the article detailed page.