

PST-240 Series Specifications









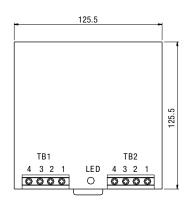


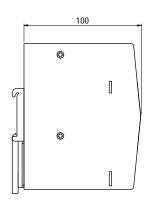
Features:

- Three-Phase AC 340 ~ 550V wide range input
- High efficiency 89% and low dissipation
- Protections: Short Circuit / Overload / Overvoltage / Over temperature
- Cooling by free air convection
- Built-in constant current limiting circuit
- DIN rail mountable
- UL 508(industrial control equipment)approved EN61000-6-2(EN50082-2) industrial immunity level
- 100% full load burn-in test
- Fixed switching frequency at 70KHz
- 3 year warranty

OUTPUT	Cat. No.	PST-24024	PST-24048	
	DC VOLTAGE	24V	48V	
	RATED CURRENT	10A	5A	
	CURRENT RANGE	0 ~ 10A	0 ~ 5A	
	RATED POWER	240W	240W	
	RIPPLE & NOISE (max)	80mVp-p	80mVp-p	
		Ripple & noise are measured at 20MHz of bandwidth by using a 12 twisted pair-wire terminated with a 0.1µF & 47µF parallel capacitor.		
	VOLTAGE ADJ. RANGE	24 ~ 28V	48 ~ 55V	
	VOLTAGE TOLERANCE	±1.0%	±1.0%	
		Tolerance: includes set up tolerance, line regulation a	and load regulation.	
	LINE REGULATION	±0.5%	±0.5%	
	LOAD REGULATION	±0.5%	±0.5%	
INPUT	SETUP, RISE, HOLD UP TIME	1200ms, 40ms, 20ms / 400VAC; 800ms	s, 40ms, 40ms / 500VAC at full load	
	VOLTAGE RANGE	Three Phase 340 ~ 550VAC (Dual Phase Dual phase operation: derating of 20%	· · · · · · · · · · · · · · · · · · ·	
	FREQUENCY RANGE	47 ~ 63Hz		
	EFFICIENCY (Typ.)	89%		
	AC CURRENT	0.95A / 400VAC; 0.75 / 500VAC		
	INRUSH CURRENT (Typ.)	COLD START 50A		
PROTECTION	LEAKAGE CURRENT	≤ 3.5 mA / 530VAC		
THOTEOHON				
	OVERLOAD	105 ~ 150% rated output power		
	OVERVOLTA OF	Protection type: Constant current limiting, recovers a	and the second s	
	OVERVOLTAGE	30 ~ 36V	59 ~ 66V	
	OVERTENARED ATLIRE	Protection type: Shut down overvoltage, re-power on		
END/IDONAGNIT	OVERTEMPERATURE	$100^{\circ}\text{C} \pm 5^{\circ}\text{C}$ (TSW) detect on heat sink	•	
ENVIRONMENT		Protection type: Shut down overvoltage, re-power au	tomatically after temperature goes down	
	WORKING TEMP.	-20 ~ +70°C (Refer to output load dera	ting curve)	
	WORKING HUMIDITY	20 ~ 90% RH non-condensing		
	STORAGE TEMP., HUMIDITY	-40 ~ +85°C, 10 ~ 95% RH		
	TEMP. COEFFICIENT	±0.03% / °C (0 ~ 50°C)		
	VIBRATION	10 ~ 500Hz, 2G 10min./1cycle, 60 min.	each long X,Y, Z axes	
SAFETY & EMC	MOUNTING	Compliance to IEC60068-2-6	-	
	SAFETY STANDARDS	UL508		
		EN60950-1 compliant		
		UL60950-1		
	WITHSTAND VOLTAGE	I/P-0/P: 3KVAC I/P-FG: 1.5KVAC 0	/P-FG: 0.5KVAC	
	ISOLATION RESISTANCE	I/P-0/P, I/P-FG, 0/P-FG: 100M 0hms / 5	00VDC (25°C: 70% RH)	
	EMI CONDUCTION & RADIATION	Compliance to EN55011 (CISPR11), EN	, ,	
	EMS IMMUNITY		11; ENV50204; EN61000-6-2; (EN50082-2), EN61204-3;	
		heavy industry level; criteria A,	, , , , , , , ,	
			will installed into a final equipment. The final equipment must be re-confirmed	
OTHERS		that it still meets EMC directives.		
	MTBF	114.6K hrs min. MIL-HDBK-217K (25	°C)	
	DIMENSION	125.5x125.2x100mm (WxHxD)	-,	
	PACKING	1.3Kg; 12pcs / 16.6Kg / 1.29CUFT		
		• •	ed at 400VAC input, rated load and 25°C of ambient temperature.	
	I and the second se	,	F - 4 - 1 - 1 - 1 - 1 - 1 - 1 - 1 - 1 - 1	

Mechanical Specification





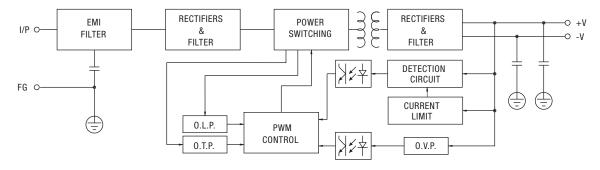
TB1 Terminal Pin. No Assignment

Pin No.	Assignment	
1	FG 🖶	
2	AC/L3	
3	AC/L2	
4	AC/L1	

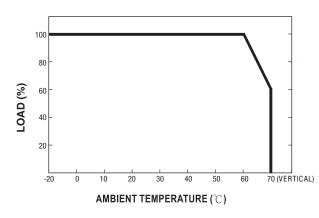
TB2 Terminal Pin. No Assignment

Pin No.	Assignment
1,2	DC OUTPUT +V
3,4	DC OUTPUT -V

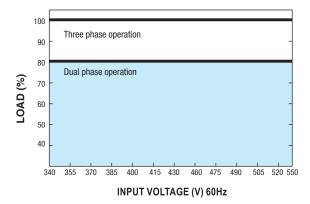
Block Diagram



Derating Curve



Output Derating VS Input Voltage



Note: All dimensions are in millimeters, to convert to inches multiply by 0.03937.